

LOS ANGELES COUNTY Registrar-Recorder/County Clerk

MEDIA KIT

*** * * NOVEMBER 3, 2020 * * *** GENERAL ELECTION



TABLE OF CONTENTS

PAGE 3.	About This Election
PAGE 4.	Los Angeles County Statistics
PAGE 5.	California State Statistics
PAGE 6.	Important Election Information
PAGE 7 - 8.	Safe Presidential Election Plan
PAGE 9 - 14.	The New Voting Experience
PAGE 10 .	Vote Centers and Voting Period
PAGE 11 .	Ballot Marking Device
PAGE 12 .	How to Vote on The Ballot Marking Device
PAGE 13 .	Quick Check-in at a Vote Center
PAGE 14.	Electronic Pollbook
PAGE 15.	Additional Voting Options
PAGE 16.	Supported Languages
PAGE 17.	Electoral Profile
PAGE 18.	Voter Registration Statistics
PAGE 19 - 21.	Offices/ Districts
PAGE 19.	Political Party Preference
PAGE 20.	Congressional Districts
PAGE 21 .	State Senate Districts
PAGE 21 .	Supervisorial Districts
PAGE 22.	State Assembly Districts
PAGE 23.	Historical Election Profile
PAGE 24.	Transporting Ballots For Tabulation
PAGE 25.	Canvass: Finalizing The Vote
PAGE 26.	Election Canvass Schedule
PAGE 27.	Requesting A Recount
PAGE 28.	Media & Communications

ABOUT THIS ELECTION



Federal

President of the United States

Voter Nominated

U.S. Representative

Member of the State Assembly

State Senator

Nonpartisan

County Board of Supervisors (2nd District)

District Attorney

Local Offices

Superior Court Judge

LOS ANGELES COUNTY STATISTICS



05

Total Population

10 million

Estimated by U.S. Census Bureau

Eligible Population of Voters

6.1 million

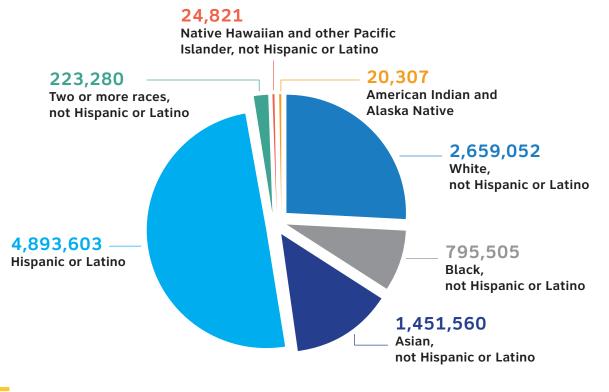
Estimated by SOS as of July 2020

Registered Voters

5.65 million

As of September 2020

Estimates of Population of Race and Ethnicity in L.A. County



Based on 2018 U.S. Census Bureau

CALIFORNIA STATE STATISTICS



Total Population of CA

39.5 million

Estimated by U.S. Census Bureau

Eligible Population of Voters

25 million

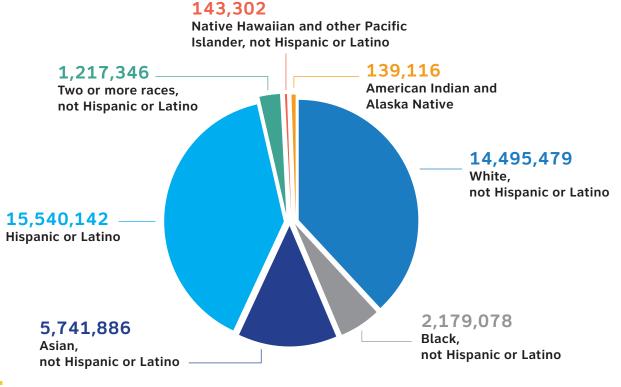
Estimated by SOS as of July 2020

Registered Voters

20.1 million

Percent: 83.49% Estimated by SOS as of July 2020

Estimates of Population of Race and Ethnicity in CA



Based on 2018 U.S. Census Bureau

IMPORTANT ELECTION INFORMATION

What You Need to Know To ensure you have convenient, accessible, and safe voting options, we mailed every registered voter a Vote by Mail ballot.

VOTE BY MAIL RETURN OPTIONS

United States Postal Service -no postage necessary

Drop off at any Vote Center

Drop off at any Vote by Mail Drop Box

MULTILINGUAL BALLOTS

We offer ballots in 12 languages (translated ballot guide available in six additional languages)

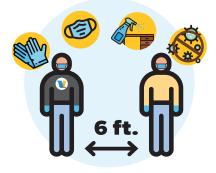
Call our office to request your multilingual ballot at **(800) 815-2666**, **option 3**



Visit LAVote.net or call 800-815-2666 for more information

SAFE PRESIDENTIAL ELECTION PLAN

The Los Angeles County "Safe Presidential Election Plan" aligns with California's "Election Administration Guidance under COVID-19." Each was developed in consultation with relevant health authorities using the best public health information available, including guidance provided by the U.S. Centers for Disease Control and Prevention (CDC) and California public health officials.



The Los Angeles Registrar-Recorder/County Clerk (RR/CC) will:

- Develop a voting location-specific protection plan.
- Train workers on measures to limit the spread of COVID-19, including screening themselves for symptoms and staying home when necessary.
- Establish prevention and self-screenings measures for workers.
- Establish and communicate physical distancing guidelines.
- Implement hand-washing, face covering and disinfection protocols.

FOR VOTERS

All registered voters will be mailed a Vote by Mail ballot.

L.A. County will encourage voters to stay home and vote using their mail-in ballot. However, for some individuals it will still be preferable to vote in person. Wherever in-person voting is offered, we will follow the State and County's public health and safety guidance to provide a safe voting environment.

COVID-19 Information for Voting In-Person:

- Voters should wear a face covering while at the vote center or waiting in line.
- Face coverings and gloves will be available for voters if requested.
- Hand sanitizer will be provided upon entry and exit of the Vote Center. Hand sanitizer will also be available at key stations during the voting process.
- Social distancing will be enforced while waiting in line and throughout the check-in and voting process.
- ePollbooks and Ballot Marking devices will be sanitized after every voter.
- Voters will be encouraged to take measures to speed up their election process to limit their time in the Vote Center. This includes verifying voter registration in advance, using the Interactive Sample Ballot (ISB) to pre-mark selections, and bringing their Sample Ballot to speed up the voter check-in.
- Voters will be encouraged to take advantage of early voting and vote at off-peak times if possible.
- Curbside voting will continue to be available for voters who are unable to enter the Vote Center.



Vote Safely at Home, Make Your Voice Heard!

FOR ELECTION WORKERS

Election Workers will be trained to implement the following guidelines:

- Follow prevention measures while at home to help limit the spread of COVID-19.
- Do not come to the Vote Center if diagnosed with COVID-19, symptomatic, or in contact with a positive patient in prior 14 days.
- Confirmation of self-screening as part of daily worker sign-in.
- Wash hands frequently or use hand sanitizer where soap and water are unavailable.
- Wear protective equipment including face coverings, face shields, and gloves.
- Establish non-contact norms so workers avoid greeting co-workers and voters with physical contact: "Distancing starts at hello."
- Frequently sanitize work items and commonly used surfaces.
- Sanitize ePollbooks and Ballot Marking Devices before start of day, after each voter, on an hourly schedule, and at closing time.
- Minimize the handling of shared objects.
- Limit nonessential visitors to the Vote Center.
- Take special care to disinfect equipment before use by voters with disabilities because they may interact with the equipment in different ways, and some may have unique health vulnerabilities. Accessibility controls for voting equipment will be cleaned before and after each use.
- Single-use disposable ear covers for device headphones will be provided and replaced after each use.

VOTE CENTER LAYOUT

- A custom Vote Center layout will be created for each location that ensures 6ft physical distance throughout the Vote Center to the extent possible.
- One-directional foot traffic.
- Separate routes for entry and exit where possible.
- Doors propped open.
- Windows will be opened to increase air circulation where possible.
- Check-in stations and Ballot Marking Devices will be placed to create physical distance.
- Each vote center will have a stop station at the entrance where voters will be provided with hand sanitizer. Masks and gloves will be available for voters if needed. An election worker will be stationed here to remind voters of special precautions.
- If weather permits, the number of voters in the facility will be limited by moving lines outdoors.

SIGNAGE

- Signage to remind voters, observers and workers of physical distancing, face coverings, and updated foot traffic patterns.
- Clear signage to indicate appropriate distances.
- Posted at entrances and highly visible locations.
- Visual cues (e.g., floor markings, colored tape, or signs) will be deployed to remind workers and voters of appropriate distancing.

MEDIA, SOCIAL MEDIA AND DIRECT COMMUNICATION

The County's media campaign will include the following components:

- Voting by mail is a safe choice to avoid exposure to COVID-19 while voting.
- There are alternatives to provide a ballot replacement or to help you cast a ballot without entering a voting site including procedures for requesting a replacement, drop boxes and curbside voting.
- If you must enter a voting location, please:
 - Wear a face covering.
 - Maintain physical distance of at least 6ft from people not from your household.
 - Use hand sanitizer before approaching the check-in station and after voting.
 - Follow any additional guidance provided at the voting location.

This plan serves as a baseline. The RR/CC Safe Presidential Election Plan will continue to grow and expand as new guidance and recommendations continue to come out.

The New Voting Experience

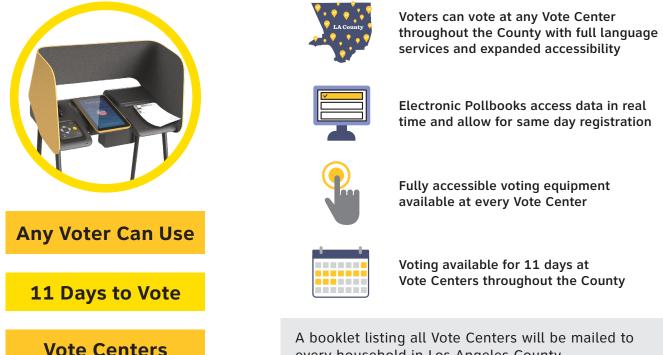


VOTING SOLUTIONS FOR ALL PEOPLE

Los Angeles County Registrar-Recorder/County Clerk | LAVote.net

VOTE CENTERS AND VOTING PERIOD

In L.A. County, we have upgraded from polling places to Vote Centers. Voters now have the option to cast a ballot in-person at any Vote Center in the County. Vote Centers look and feel like polling places, but provide additional modern features to make voting easy and convenient.



A booklet listing all Vote Centers will be mailed to every household in Los Angeles County. For a listing of all locations and hours visit **LAVote.net**.

Why the Change?



The California Voter's Choice Act is a new law passed in 2016 to modernize elections in California by allowing counties to conduct elections under a new model that provides greater flexibility and convenience for voters.

This new election model allows voters to choose when, where, and how to cast their ballot by:

- Expanding in-person early voting options
- Allowing voters to cast a ballot at any Vote Center within their county

More information on the California Voter's Choice Act can be found at **sos.ca.gov.**

BALLOT MARKING DEVICE



The benefits of technology for an easy and accessible voting experience - with a paper ballot.

The Ballot Marking Device makes it easy for voters to customize the voting experience to fit their needs. Voters can access 13 languages, adjust the touch screen to a comfortable angle, change the display settings such as text size and contrast or go through the ballot using the audio headset and control pad.

Security remains a top priority for L.A. County, that's why this device is not connected to a network or the internet. The easy-to-follow instructions can guide any voter through the voting process without the need for assistance.

Previously, voters with mobility or visual challenges were asked to go to a separate voting booth; not any more. The Ballot Marking Device provides all the accessibility features previously available and upgrades them all into one device.

Alternate Ballot Order (Senate Bill 25)

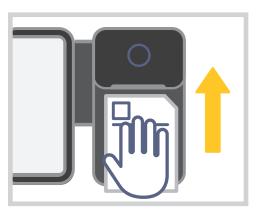
Senate Bill 25 was approved by the Governor on September 29, 2018 requiring the County of Los Angeles to conduct elections using an alternate ballot order. With the implementation of Voting Solutions for All People (VSAP), our new Ballot Marking Device and Vote by Mail ballot will be able to accommodate the changes in the ballot. The new ballot order will begin with City/Local offices and measures and will end with the President and Vice President nominees.

HOW TO VOTE ON THE BALLOT MARKING DEVICE (BMD)

1. Tap to start



3. Insert ballot




2. Select language

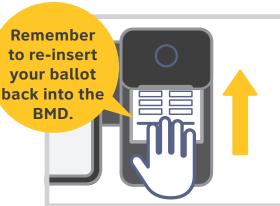


4. Make selections

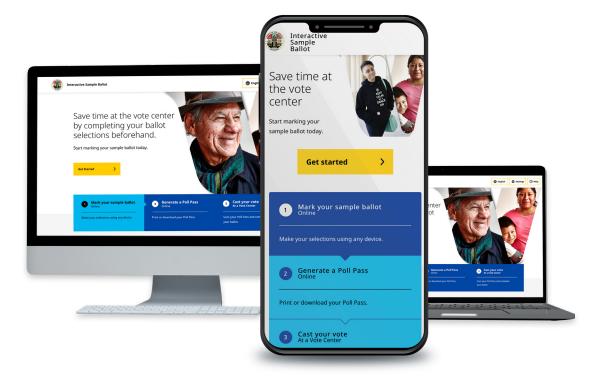


6. Cast ballot





QUICK CHECK-IN AT A VOTE CENTER



Interactive Sample Ballot

The Interactive Sample Ballot is a convenient option for voters who want to access and mark their selections prior to arriving at the Vote Center. Using a computer, mobile phone or personal device voters' can review their ballot information and make their selections. After going through the selection process the Interactive Sample Ballot creates a Poll Pass (QR code) – like an airline boarding pass.

At the Vote Center, voters scan the Poll Pass to transfer their selections to the Ballot Marking Device (BMD). Then, a review screen will display allowing voters a chance to make changes or cast their ballot.

Access your Interactive Sample Ballot at ISB.LAvote.net

Quick Check-in Code

Take the Quick Check-in Code on your Sample Ballot to any Vote Center. This allows Election Workers at the check-in table to quickly find and print your official ballot.

You can also access your Quick Check-in Code at LAVote.net

ELECTRONIC POLLBOOK



A modern way to check-in and update your registration at any Vote Center in the County.

The Electronic Pollbook (ePollbook) will replace the printed list of voters and will be used by Vote Center staff to verify the registration eligibility of a voter in real time. Additionally, ePollbooks will indicate if a voter has already voted anywhere in the County and will not allow voting at multiple locations.

The voter information on the ePollbooks is not connected to the Ballot Marking Device or the tally system. They remain independent from one another to protect a voter's personal information. Printed ballots do not contain any voter information.

ADDITIONAL VOTING OPTIONS

Vote by Mail (VBM)

LA County has implemented a new and improved Vote by Mail (VBM) packet. The new VBM packet will include a full-face ballot, return envelope, secrecy sleeve and "I Voted" sticker.

We begin mailing VBM ballots to all registered voters 29 days prior to Election Day (October 5).

Voters can track their ballot's status at Where's My Ballot at California.ballottrax.net

Vote by Mail (VBM) Drop-Off

We continue to offer VBM voters the option to drop off their ballot in-person in a secured ballot box prior to Election Day. There will be over 400 secured locations spread throughout the County. Drop off locations will be available beginning October 5.

For locations and hours please visit LAVote.net.

Early Voting

Voters do not need to wait until Election Day to cast a ballot. Early voting begins 29 days (October 5) before Election Day. Any registered voter can vote at the Norwalk Headquarters from 8am-5pm, Monday-Friday, and cast a ballot.

Norwalk HQ address: 12400 Imperial Highway, 3rd floor, Norwalk, CA 90650

Conditional Voter Registration

Eligible Los Angeles County residents who miss the October 19 registration deadline for the November 3 General Election can still vote at any Vote Center in L.A. County. Under California Election Law, Conditional Voter Registration (CVR) allows a prospective voter to conditionally register and cast a ballot.

Services for Voters with Specific Needs

Numerous election services are provided to voter with specific needs. Contact Special Services liaison Julia Keh at (562) 462-2754 or **jkeh@rrcc.lacounty.gov**.

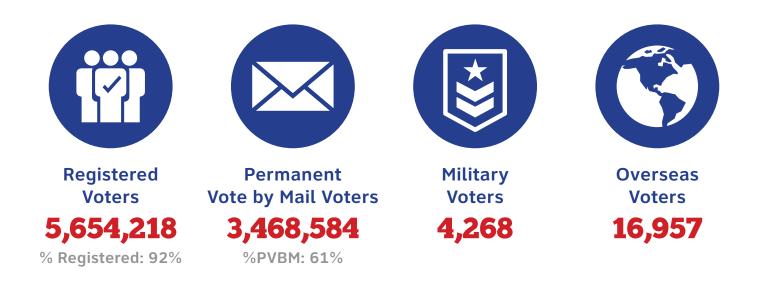
SUPPORTED LANGUAGES



Languages	Voters Requesting Materials
Armenian	26
Chinese	44,381
Farsi	1,482
Hindi	588
Japanese	2,836
Khmer/Cambodian	1,149
Korean	35,828
Russian	1,301
Spanish	230,317
Tagalog/Filipino	6,839
Thai	2,314
Vietnamese	11,775
TOTAL	338,836

As of 9/15/2020

ELECTORAL PROFILE



PROFILE OF THE 2020 GENERAL ELECTION

Offices 273	Local Measures 55	County/Countywide Measures 1	State Measures 12
ŶŶŶ			
Total Candidates Appearing on the Ballot 898	Election Precincts 2,509	Vote Centers 758 *As of 10/08/2020	VBM Precincts 874
	İ İ		\$
Average Voters (per precinct) 868	Election Workers 18,000 Approximate	Ballot Groups 929	Est. Election Cost \$91,748,836

Los Angeles County Registrar-Recorder/County Clerk | LAVote.net



As of 9/22/2020



Voters by Age	Registered	% of Registered	PVBM	% PVBM of Registered
18-29	1,205,670	21.32%	842,424	69.87%
30-39	1,096,633	19.39%	666,470	60.77%
40-49	866,313	15.32%	513,958	59.33%
50-59	897,339	15.87%	515,283	57.42%
60-69	802,038	14.18%	470,772	58.70%
70-79	493,532	8.73%	290,357	58.83%
80-89	218,333	3.86%	129,570	59.35%
90+	73,157	1.29%	39,584	54.11%
No Birthdate*	1,203	0.02%	166	13.80%
TOTAL	5,654,218	100%	3,468,584	61%

*No Birthdate: No birthdate is indicated on the individual's voter registration. The eligibility of the voter was verified through other means, such as the state ID, state license number, or social security number.

POLITICAL PARTY PREFERENCE

As of 9/22/2020

Qua	lified Parties	Registered	% of Registered	PVBM	% PVBM of Registered
THIR ICAN VIEN	American Independent	138,084	2.44%	92,499	66.99%
2 1775	Democratic	2,978,204	52.67%	1,880,797	63.15%
Green Party	Green	21,848	0.39%	12,857	58.85%
HEEPENANAN PARN	Libertarian	39,475	0.70%	27,141	68.75%
NONE	No Party Preference*	1,397,888	24.72%	810,964	58.01%
OTHER	Other	77,645	1.37%	41,770	53.80%
PEACE AND PEACE AND PARTY	Peace & Freedom	34,808	0.62%	18,817	54.06%
	Republican	966,266	17.09%	583,739	60.41%
	TOTAL	5,654,218	100%	3,468,584	61%

*The "No Party Preference" group includes those who have no party preference, declined to state a party preference or chose a non-qualified political party.



As of 9/22/2020

Congressional Districts			
District	Registered Voters	PVBM	% PVBM of Registered
23 rd	48,818	32,684	66.95%
25 th	353,854	238,223	67.32%
26 th	6,380	4,365	68.42%
27 th	395,994	252,931	63.87%
28 th	460,040	288,845	62.79%
29 th	351,763	209,044	59.43%
30 th	468,409	300,233	64.10%
32 nd	367,421	222,513	60.56%
33 rd	499,244	329,144	65.93%
34 th	339,628	200,645	59.08%
35 th	71,440	42,768	59.87%
37 th	448,589	263,483	58.74%
38 th	393,675	237,088	60.22%
39 th	111,109	73,041	65.74%
40 th	305,127	167,916	55.03%
43 rd	408,324	241,793	59.22%
44 th	365,878	199,131	54.43%
47 th	249,786	159,506	63.86%

OFFICES/ DISTRICTS

As of 9/22/2020

State Senate Districts				
District	Registered Voters	PVBM	% PVBM of Registered	
21 st	356,534	239,735	67.24%	
23 rd	45	28	62.22%	
25 th	561,618	359,278	63.97%	
27 th	402,214	260,484	64.76%	
29 th	92,024	60,615	65.87%	
33 rd	448,334	262,323	58.51%	
35 th	521,962	301,399	57.74%	

Supervisorial Districts			
District Registered Voters PVBM % PVBM of Registered			
2 nd	1,088,489	617,602	56.74%

OFFICES/ DISTRICTS

As of 9/22/2020

State Assembly Districts			
District	Registered Voters	PVBM	% PVBM of Registered
36 th	228,134	153,337	67.21%
38 th	228,312	151,644	66.42%
39 th	249,525	145,997	58.51%
41 st	247,955	160,317	64.66%
43 rd	299,544	190,110	63.47%
44 th	6,380	4,365	68.42%
45 th	293,302	187,486	63.92%
46 th	266,994	168,978	63.29%
48 th	246,680	148,034	60.01%
49 th	233,539	147,038	62.96%
50 th	344,011	221,163	64.29%
51 st	241,955	139,844	57.80%
52 nd	71,761	42,981	59.89%
53 rd	204,943	121,304	59.19%
54 th	309,094	186,467	60.33%
55 th	92,022	60,614	65.87%
57 th	260,568	156,797	60.18%
58 th	254,191	151,144	59.46%
59 th	211,653	107,295	50.69%
62 nd	287,615	171,841	59.75%
63 rd	224,738	128,248	57.07%
64 th	250,361	131,853	52.67%
66 th	308,650	206,884	67.03%
70 th	283,552	179,612	63.34%

HISTORICAL ELECTION PROFILE

Total costs of conducting Presidential Primary Elections in LA County AND # of registered voters/ ballots cast/voter turnout %/VBM cast/VBM turnout % for the below elections.

Nov. 4, 2008	Nov. 6, 2012	Nov. 8, 2016
General Election	General Election	General Election
Estimated Cost:	Estimated Cost:	Estimated Cost:
\$41,414,055	\$34,785,271	\$58,525,317
Registered Voters:	Registered Voters:	Registered Voters:
4,298,440	4,758,437	5,253,427
Ballots Cast:	Ballots Cast:	Ballots Cast:
3,368,057	3,236,704	3,544,115
Voter Turnout:	Voter Turnout:	Voter Turnout:
78,36%	68.02%	67.46%
Vote by Mail:	Vote by Mail:	Vote by Mail:
810,222	975,858	1,283,648
% of Turnout - VBM:	% of Turnout - VBM:	% of Turnout - VBM:
24.06%	30.15%	36.22%

TRANSPORTING BALLOTS FOR TABULATION



On Election Night, ballots from all Vote Centers are brought to the Registrar-Recorder/ County Clerk's (RR/CC) Tally Operation Center (TOC) in Downey for central tabulation.

After the polls close at 8 PM, Election Workers will secure the voted ballots in sealed ballot boxes and account for unused ballots. Election Workers will also separately package Vote by Mail ballots that were dropped off at the Vote Centers and provisional ballots. All materials and quantities are accounted for in the Official Ballot Statement. Then Election Workers transport the ballots to designated Check-In Centers located throughout the County.

Sheriff Deputies transport the voted ballots from the Check-in Centers by car, helicopter or boat to Downey. Ballots come in from as far away as Lancaster, Palmdale and Catalina Island.

Between 10:30 – 11:30 PM a large number of ballots begin to arrive at the RR/CC Tally Operation Center.

Prior to tabulation, all ballots must be checked in, removed from boxes, inspected and prepared for counting.

Ballots are moved to the tabulation center in a continuous flow. There, operators load the ballots onto scanners for tabulation.

CANVASS: FINALIZING THE VOTE

Election Night

After Vote Centers close at 8:00 PM on Election Day, all voted ballots are sealed, secured and transported by Sheriff's deputies to be centrally tabulated at the RR/CC Tally Operation Center: 9150 Imperial Hwy., Downey, CA 90242. Election Night counts include ballots at the Vote Centers as well as Vote by Mail ballots received and processed up until Monday before Election Day.

Finalizing the Official Vote Tally (Canvass)

Counting ballots does not end on Election Night. The RR/CC makes sure all ballots cast are counted. After Election Night there are tens of thousands of ballots that need to be counted, including Vote by Mail ballots received on Election Day, provisional ballots, write-in ballots, and damaged ballots. These ballots are counted during the 30-day period known as the Official Election Canvass. Provisional ballots require additional review to verify voters are eligible to vote and write-in ballots were cast for qualified candidates.

California state law requires the RR/CC to complete and certify the results within 30 days. This provision of the law recognizes the complexity of completing the ballot count and conducting a thorough audit of the election results to ensure accuracy.

The legally mandated processes described above are utilized to guarantee that every eligible vote is counted and included in the official final election returns.

Auditing the Election Results

By law, a random sample of ballots from every election must be manually tallied to verify Election Night machine counts. A minimum of all votes cast in one percent (1%) of the precincts is included in this process, which is known as the 1% Manual Tally Audit. The 1% Manual Tally Audit is open to the public. (E.C. 15360)

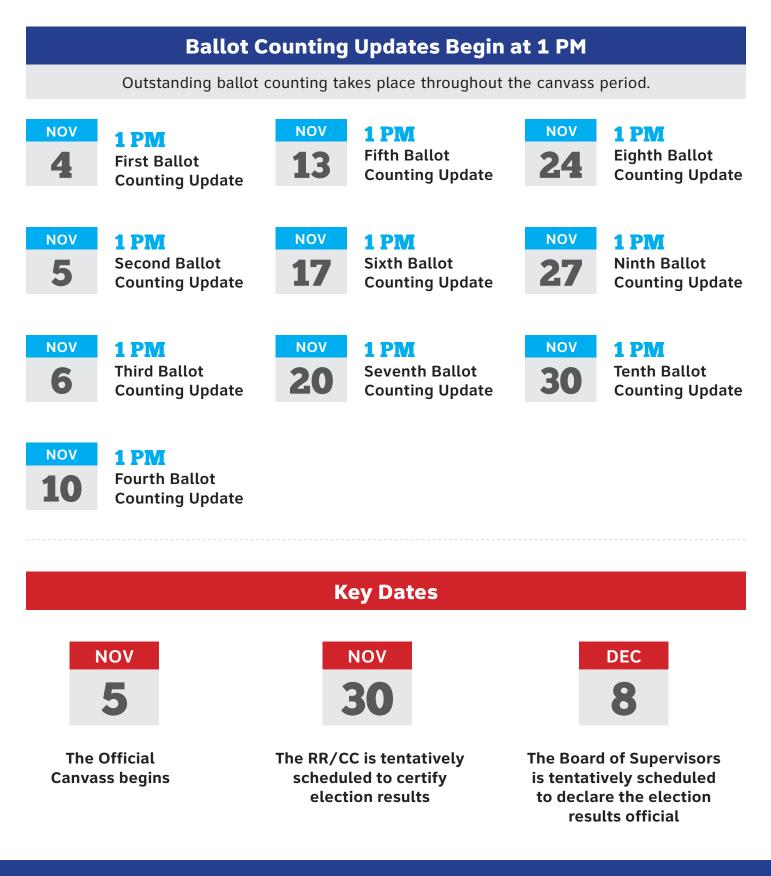
Public Observation

Every citizen has the right to observe the Official Election Canvass process. Candidates and the public are invited to observe the ballot counting and auditing process by joining the Election Observer Program. The program is part of Los Angeles County's commitment to conducting open and transparent elections.

Election observers have the opportunity to observe the logic and accuracy testing of the election systems equipment, Vote by Mail ballot processing, Election Day activities at Vote Centers and Check-in Centers, tally center operations and post-election processing.

To learn more, the Election Observer Panel Plan is available online at **LAVote.net**.

ELECTION CANVASS SCHEDULE



REQUESTING A RECOUNT

Who can request a recount?

Any voter of the state may file a request (E.C. § 15620). For more information download our booklet at **LAVote.net**.

Timing of Request

The request must be filed within five (5) calendar days, after the completion of the official canvass. The RR/CC is not open on weekends or holidays. If the deadline falls on the weekend or holiday, the date will be moved to the next business day (E.C. \S 15).

Exceptions

- For statewide recount contests, the request may be filed with the Secretary of State's Office within five (5) days beginning on the 31st day after the election (E.C. § 15621).
- If election is conducted in more than one county the request may be filed within five (5) days beginning on the 31st day after the election (E.C. § 15620).

Notice of Recount

A notice stating the date and place of the recount will be posted by the elections official at least one day prior to the recount and the following persons will be notified in person or by telegram (E.C. § 15628).

Notices are issued to the following parties:

- All candidates for the office being recounted.
- Authorized representatives for presidential candidates, if the race for presidential delegates is to be recounted.
- Proponents of any initiative or referendum or persons filing ballot arguments for or against any initiative, referendum or measure to be recounted.
- Secretary of State if the recount is for candidates for any state or federal office, delegates to a national convention, or any state measure.

MEDIA & COMMUNICATIONS



Election Night Results and Information

Election Night results are available at **LAVote.net**. The first results will include Vote by Mail and Vote Center ballots received prior to Election Day – these results will be issued at approximately 8:15 p.m. Results will be updated on the website on a flow basis as Vote Center ballots on Election Day are received, processed and tabulated.



Interview & Filming Requests

Election Day is an exciting time for everyone! Reporters, journalists and various media representatives may visit Vote Centers to take photos and videos of voting activity with advanced consent.

Media outlets must contact the Media and Communications section at **mediainfo@rrcc.lacounty.gov** prior to arriving at the RR/CC headquarters or Vote Centers

New COVID-19 Guidelines:

- Masks are required to enter a Vote Center
- Maintain at least 6 feet of distance from others
- Only one media outlet inside the Vote Center at a time
- A time limit of 15 minutes has been established to film b-roll and/or take photos inside the Vote Center
- All interviews must be conducted outside



Media Can Take Photos and Videos of:

- The exterior of Ballot Marking Devices (BMDs)
- Voters and/or Election Workers with their permission
- Media can conduct exit polls, but must have permission from the voter and must be a minimum of 25 feet away from the door of the Vote Center
- Election Workers, Sheriff's Deputies and other County employees processing and/or transporting the ballots in bags, carts and government vehicles



Media Cannot Take Photos and Videos of:

- The inside of Ballot Marking Devices (BMDs) while occupied by voters
- Voted ballots before they are deposited inside the Ballot Marking Device (this violates voters' privacy)
- Anything that will obstruct or disrupt the voting process. For example, a camera blocking a voter from entering the Vote Center or flash photography

Important Notice:

Activities construed as "Electioneering*" are prohibited within 100 feet of the Vote Center.

*Electioneering: The practice of working actively to secure votes for a candidate or ballot measure in an election.